
Deloitte.



Building the future: reaching new heights

EPRA Annual Report Survey 2017/2018



Contents

Foreword	3
1. Scope of the survey	4
2. BPR Awards Methodology	4
3. Highlights	5
4. Award winners	6
5. Survey results	8
6. EPRA performance measures	10
7. Award categories	11
8. Participant list	12

"BPR are at the heart of the Reporting & Accounting Committee's activities and since 2015 we made BPR compliance our focus. By adopting a structured outreach approach we soared from 52% of surveyed companies receiving an award in 2015 to almost 80% this year. As Chairman of this Committee, I am particularly proud of this achievement and would like to extend my sincerest gratitude to EPRA's Reporting & Accounting team and all the companies who contributed to this successful endeavour."

Foreword

Towards the next stage

At EPRA we take great pride in further advancing professional standards and transparency of financial reporting in the listed real estate sector. In this regard, our Best Practices Recommendations (BPR) continue to stand out and serve as the leading guideline to investors and stakeholders in assessing the quality and comparability of the reporting of companies, thus fostering the success of our sector.

Back in 2015 EPRA launched a membership survey, in which BPR compliance was selected as a priority amongst identified areas in need of strengthening. The compliance and engagement programme developed by EPRA's finance team under the guidance of the Reporting & Accounting Committee proved highly successful. In a mere three years, the share of companies that receives an Award has shot from 52% to an astounding 78% on a likefor-like basis, more than doubling the number of companies receiving a BPR Award.

This year, we follow the precedent from 2017 and further exceed the targets set in the EPRA 2016-2018 strategic plan. 121 companies have earned an Award this year, representing 89% by market capitalisation, compared to 106 last year. Among these, 76 are Gold Award winners, against 65 in 2017. This signifies that over the last two years, a substantial 31 new companies have reached the EPRA highest Gold standard. These results are truly rewarding and mark an achievement in the BPR initiative. Looking ahead, we take this opportunity to reach the next stage in the BPR uptake by increasing the focus on the quality of the reporting.

The EPRA Reporting & Accounting Committee and our finance team will continue to share their expertise and, together with Deloitte, support the companies in the process. To this end, and as per last year, you can expect to receive your individual BPR feedback report prepared by EPRA. Of course, none of this would have been possible without Deloitte, whose invaluable contribution each year makes this review possible.



Dominique Moerenhout EPRA CEO +32 (0) 2 739 1010 d.moerenhout@epra. com

Building the future: reaching new heights

Deloitte, in conjunction with EPRA, is delighted to announce the results of our Annual Report Survey 2017-2018. This survey comprises a review of 155 Annual Reports from listed real estate companies across Europe to assess compliance with the EPRA Best Practices Recommendations (BPR), updated in November 2016.

The real estate industriy have reached new heights in terms of disclosure with 76 Gold Awards granted this year! 15 new companies have achieved the Gold Award. Out of the 155 companies reviewed, 121 have been granted an Award. 26 companies included in the survey last year managed a higher Award this year. A remarkable 80% of EPRA members (by market capitalisation) received a Gold Award, compared to 72% last year.

Seven companies have been granted the Award for the "Most Improved Annual Report": DIC Asset AG, NewRiver Retail Ltd, Regional REIT, Standard Life Investments Property Income Trust Ltd, VBARE Iberian Properties SOCIMI S.A., VIB Vermoegen AG and URO Property Holdings SOCIMI SA. Over the last three years, 29 companies have been recognized with this Award, demonstrating that the EPRA BPR continue to gain traction. This is a remarkable achievement for all those companies and I congratulate them.

The importance of the EPRA performance measures in raising the standard and consistency of performance reporting across the real estate industry has been widely acknowledged, with 65% of EPRA members disclosing all six EPRA performance measures (representing 82% by market capitalization).

Building on this remarkable achievement, we would like companies to pay greater attention to the finer details of the BPR. Companies should ensure they use the EPRA definitions, follow the BPR proposed schedules, as to what specially should be included or excluded from a particular reporting measure.

Finally, I would like to thank the teams of reviewers at Deloitte from across our European real estate practices in Amsterdam, Brussels, Dusseldorf, Madrid, Munich, London, Paris and Stockholm. A special thanks to Laura Pladys for her involvement in putting together this report and to EPRA's Hassan Sabir and Pantelis Protogeros for their detailed review.

Please contact myself, or alternatively Hassan Sabir (h.sabir@ epra.com), if you would like any further information about this survey. Deloitte real estate teams from across Europe were involved in the survey and would be pleased to welcome the opportunity to meet locally with companies to discuss the survey and individual company results.



Emmanuel Proudhon Partner Deloitte & Associés +33 (0) 1 58 37 91 17 eproudhon@deloitte.fr

1. Scope of the survey

Companies reviewed

155 annual reports for the year ending between 30 April 2017 and 31 March 2018 inclusive were reviewed for EPRA members and FTSE EPRA Nareit **Developed Europe** Index constituents as of March 31, 2018.

- Ascencio
- Carmila
- Catena
- Civitas Social
- Housing
- CLS Holdings
- CPI Property
 - Group
- Deutsche Konsum
- Foncière Atland
- Foncière INEA

- Harworth Group
- Home Invest Belgium
- Impact Healthcare
- Inland Homes
- MAS Real Estate
- Montea
- MRM
- Sirius Real Estate
- St. Modwen
 - Summit Germany
- Globalworth

- Axiare Patrimonio SOCIMI
- Conwert Immobilien Invest • EUROSIC
- Kennedy Wilson Europe Real Estate
- LAMDA Development
- Sponda
- Wcm Bet Grndb

2. BPR Awards methodology

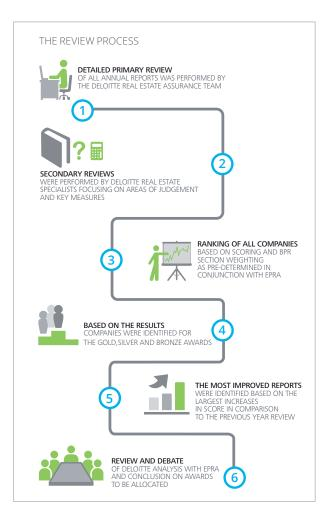
A detailed primary review of annual reports is conducted by Deloitte real estate assurance teams from seven countries: UK, Germany, Belgium, the Netherlands, France, Spain, and Sweden. They perform their evaluation based on a comprehensive questionnaire organised in conjunction with the latest EPRA Best Practices Recommendations as updated in November 2016.

Consistency across each of the companies surveyed is ensured through kick-off calls and regular Q&A sessions. A secondary review is performed by Deloitte real estate specialists focusing on key measures and areas of contention. Based on the results and after a moderation process, companies are identified for Gold, Silver or Bronze Awards and for the Most Improved Annual Report Awards (cf. chapter 7 of this report).

A final review of the results is then performed with EPRA to determine the final allocation of Awards

The allocation of points has been slightly modified this year to better emphasize the six performance measures (EPRA Earnings, NAV, NNNAV, Net Initial Yields, Vacancy Rate and Cost Ratios) and the like-for-like rental growth and capital expenditure reporting.

A detailed presentation of the Deloitte EPRA Awards Methodology is available on the EPRA website.





78%

of the companies in the

survey gained an Award:

76 GOLD Awards

30 SILVER Awards

15 BRONZE Awards

representing 89% by

market capitalisation.

26

companies reviewed in last year's survey moved up and gained a higher Award: 11 new GOLD Awards 11 new SILVER Awards 4 new BRONZE Awards

Most Improved Annual Report Award has been granted to: • VIB Vermoegen

• DIC Asset
 • NewRiver Retail
 • Regional REIT
 • Standard Life Investments
 Property Income Trust
 • URO Property Holdings Socimi
 • VBARE Iberian Properties
 SOCIMI

23%

of the surveyed companies scored greater than 90% 76%

of the awarded companies reported like-for-like rental growth

55%

have disclosed all 6 KPIs including cost ratios (74% by market capitalisation). 3 SILVER AWARDS granted to Swedish

companies
Atrium Ljungberg
Castellum
Diös Fastigheter


Disclosure of NNNAV continues to improve as 77% of companies presented this performance measure, whilst 84% DISCLOSED EPS and 94% DISCLOSED NAV.

WHILING

41%

of the awarded companies reported CAPEX in the format recommended by EPRA.

Otherwise specified, the figures shown above are in absolute numbers and not by market capitalisation.





15 NEW COMPANIES WON A GOLD AWARD THIS YEAR





5. Survey results

Building the future: reaching new heights

After four years of significant improvement with the percentage of award winners increasing from 50% to 75% in 2017, one could have expected that the peak was reached in terms of comparability and transparency.

However, the 2018 Deloitte/EPRA survey* shows that the listed European real estate companies have continued to increase their compliance with the disclosures required by the EPRA BPR.

This year's survey demonstrates that the European real estate industry has reached new heights in the adoption of the EPRA BPR !

At Deloitte, we believe that:

- These results constitute a solid basis to prepare an upgrade of the BPR in order to further increase comparability and transparency across the European real estate industry.
- There are still areas of improvement in order to help the readers of the financial reporting to better understand how the EPRA performance measures were elaborated and to disclose how specific transactions have been dealt with.

76 Gold Awards have been granted, representing 73% by market capitalisation, including 15 new Gold Awards winners this year. Over the last two years, a substantial 32 new companies have reached the EPRA highest Gold standard Award.

121 companies, including 10 new entrants, have earned an Award this year, representing 89% by market capitalisation.

Figure 2 shows how the adoption and the disclosures of the BPR have continuously increased over the last years.

Of the companies surveyed last year, 26 companies have improved and gained a higher Award this year, including ten EPRA members.

Among these,

- 12 companies have been granted an Award this year compared to no Award last year;
- · 10 companies with a Silver Award last year won a Gold;
- · 1 company with a Bronze Award last year won a Gold;
- 3 companies with a Bronze Award last year won a Silver.

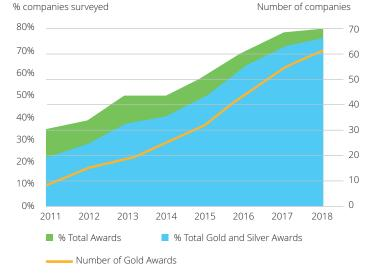
Within the scope of FTSE EPRA Nareit Europe Index constituents, the percentage of award winners reached an impressive level of 80% with 75% of these companies as Gold and Silver Award winners:

- 61 Gold Awards have been granted this year, against 54 last year (including 8 new Gold winners).
- 16 Silver Awards and 6 Bronze Awards (versus 19 and 7 last year).

Within the scope of EPRA members, an outstanding **88%** of the members were granted an award this year, representing 95% by market capitalisation, out of which 79% won a Gold or Silver Award.







"We value the EPRA BPR as it helps cut through the noise of IFRS and various company-preferred performance metrics. It aids comparability of both real estate portfolio valuations and equity data points, with a focus on per share not absolute, metrics. It promotes financial reporting discipline and transparency, and therefore, management credibility."

Simon Robson Brown Principal, CBRE Clarion Securities

^{*} The reader should bear in mind that this survey aims to assess whether the information required by the EPRA BPR has been disclosed and not whether the performance measures included in the annual reports have been appropriately determined according to the EPRA BPR.

To appropriately measure the progress made by the real estate industry over the last years, we have prepared a like-for-like analysis which includes 75 companies, representing 73% by market capitalisation of the companies surveyed this year.

The various actions engaged by the EPRA Reporting & Accounting committee and by the EPRA staff have been greatly rewarded. Figure 3 shows, on a like-for-like basis, how compliance with the BPR has significantly improved since 2014.

The number of Gold medals awarded has doubled reaching 47 in 2018, representing 80% by market capitalisation (market cap. of the LxL basis). Back in 2014, the 24 Gold Awards represented 49% by market capitalisation.

84% of the companies participating in the survey since 2014 are granted an award this year, against 51% in 2014.

These impressive results are a solid basis on which to continue to reinforce the quality of the reporting of the real estate industry, notably in terms of additionnal comments, variation analysis or more detailed calculations of the EPRA performance measures.

Figure 3. How well have the companies included in the 2014 survey improved?

Number of Gold Awards





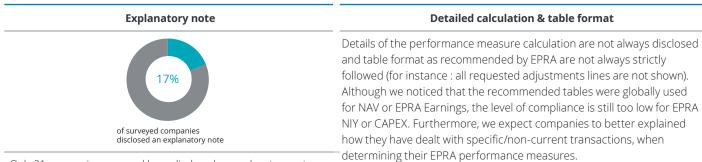
Areas of improvement

While some of the figures below are already quite high, there is still room for improvement. Significantly, improving disclosures relating to CAPEX and LxL rental growth is highly beneficial and clear reconciliation between IFRS figures and EPRA performance measures, as recommended by the BPR, should be provided more systematically. Moreover, adding a methodology note will also help improve the overall transparency in the industry.



Only 32% of the 2018 companies surveyed disclosed a CAPEX table with the format suggested by EPRA, and only 18% of them briefly explained the four components (acquisitions, development, like-for-like portfolio, other).

Headline rental growth is a poor indicator of the performance of a real estate portfolio, as many of the changes may stem from acquisitions or from completion of development projects. Like-for-like rental growth is thus essential to stakeholders to estimate organic growth. Only 45% of the companies disclosed it by business segment or geographical area.



Only 21 companies surveyed have disclosed an explanatory note describing the methodology used, which often covers only one or two performance measures.

09

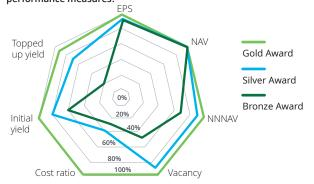
6. Performance Measures

EPRA performance measures

The scoring used in the survey reflects the emphasis the BPR places on the six key performance measures: EPRA Earnings, NAV, NNNAV, Net Initial Yields, Vacancy Rate and Cost Ratios. As last year, the most popular metric in company reporting is EPRA NAV, with EPS and NNNAV following closely behind. Net Initial Yields and Vacancy rates are becoming more and more popular. However, for Silver Awards and Bronze Awards winners, cost ratios are lagging behind with roughly 40% and 23% of disclosure, respectively.

55% of all companies surveyed, disclose all six EPRA performance measures (versus 52% last year).

Figure 4. How well did the Award winning companies disclose the EPRA performance measures?



What percentage of companies provides EPRA performance measures ?

Performance measure	Rationale	2015/16 - LxL* FTSE EPR/ Europe Index		2017/18 EPRA members	Analysis
EPRA Earnings	Measure of a company's underlying operating results and an indication of the extent to which current dividend payments are supported by earnings.	79%	87%	93%	87% of these companies on a like-for-like basis disclosed EPRA EPS : of these, 88% included a full reconciliation to IFRS earnings, an increase of 4% compared to last year. 84% based on the total companies surveyed disclosed EPRA Earnings.
EPRA NAV	From IFRS NAV provides stakeholders with the most relevant information on the fair value of the assets and liabilities with a long-term investment strategy.	96%	5070	99%	98% of the FTSE EPRA Nareit Europe Index constituents (on a like-for-like basis) favoured disclosure of EPRA NAV compared to 76% two years ago; of which 91% included a full reconciliation to IFRS NAV.
EPRA NNNAV	From EPRA NAV, provides stakeholders with the most relevant information on the current fair value of all the assets and liabilities.	69%	83%	88%	Disclosure of EPRA NNNAV has reached 83% on a like-for-like basis and the full reconciliation to EPRA NAV is disclosed for 83% of the companies.
EPRA NIY	A comparable measure for portfolio valuations, which should make it easier for investors to judge themselves, how the valuation of portfolio X compares with portfolio Y.	58%	79%	82%	79% disclosed EPRA Net Initial Yield (NIY) against 58% two years ago (like-for-like), a 36% increase. However, 36% of these companies still do not provide the calculation with details as required by the BPR. 72% out of the full survey disclose EPRA NIY.
EPRA "topped-up" NIY	Incorporates an adjustment to the EPRA NIY in respect of the expiration of rent-free periods (or other unexpired lease incentives such as discounted rent periods and step rents).	54%	/11%	73%	70% of companies disclosed EPRA Topped-Up NIY on a like-for-like basis, against 54% two years ago, and 63% of these companies include a reconciliation with EPRA NIY. 64% of the total surveyed companies disclosed EPRA Topped-up NIY.
EPRA Vacancy Rate	A "pure" (%) measure of investment property space that is vacant, based on estimated rental value.	68%	80%	82%	80% of companies disclosed EPRA Vacancy Rate based on like-for-like . Of these, only 44% of these companies provide additional comments. For the total survey, only 74% disclose the measure.
EPRA Cost Ratios	A key measure to enable meaningful measurement of the changes in a company's operating costs. Companies are encouraged to use the EPRA Cost Ratios as a base-line to provide additional disclosures, where appropriate, on costs in the context of their own business me	50% odel.	64%	67%	EPRA Costs Ratios were included in the BPR guidance for the first time in 2013. The level of adoption has continued to improve, although still lagging behing the other metrics. Only 30% out of the 22 companies that entered the survey in 2018 disclose the performance measure.

* Note that these measures are given on a like-for-like basis (2014-2018), representing 75 companies (out of the 155 surveyed in 2018).

7. Award categories



A company's BPR compliance is recognised through the following award categories: Gold Award Exceptional compliance with the BPR. Scoring above 80% All 6 Performance Measures disclosed.



Silver Award High compliance with the BPR. Could have disclosed all 6 Performance Measures but scoring below 80%, and above 60%.



Bronze Award Good compliance with the BPR. Scoring above 50% At least 3 Performance Measures disclosed.



Most Improved Award

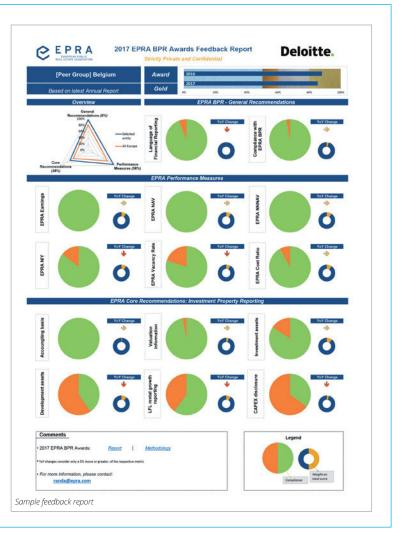
Granted to companies that have outstandingly improved the compliance of their reporting with the BPR and/or increased their scoring by at least 30% reaching the Silver or Gold Award.

BPR feedback report

As previous years, companies will receive an individual BPR feedback report prepared by EPRA and Deloitte to help them identify main focus areas where disclosures need to be improved.

This individual report aims to provide a tangible roadmap for companies to meet the minimum threshold and to improve BPR award from a lower category to a higher one.

This feedback report is part of the engagement program launched by the EPRA Reporting and Accounting Committee to enhance the financial reporting of listed property companies and to strengthen the adoption of the EPRA BPR.



8. Participant list

Market cap. as at March, 31, 2018; Y = FTSE EPRA Nareit Europe Index constituent as at March, 31, 2018; o = not included in survey that year

Name	Country	Index constituent	Year-end date	Market cap. (€Mn)	2015	2016	2017	2018
Buwog AG		Y	30/04/17	3 262			SILVER	GOLD
CA Immobilien Anlagen AG		Y	31/12/17	2 535		SILVER	SILVER	SILVER
Immofinanz AG			31/12/17	2 488	0	BRONZE	BRONZE	SILVER
S Immo AG			31/12/17	1 122			BRONZE	BRONZE
Warehouses De Pauw SCA		Y	31/12/17	2 203	GOLD	GOLD	GOLD	GOLD
Cofinimmo SA		Y	31/12/17	2 174				
Aedifica SA		Y	30/06/17	1 345				
Befimmo SA		Y	31/12/17	1 343				
Retail Estates NV		Y	31/03/18	680	SILVER			
Wereldhave Belgium SCA		Y	31/12/17	661		GOLD		
Montea Comm. VA			31/12/17	511	0	0	0	GOLD
Leasinvest Real Estate SCA		Y	31/12/17	475				
Intervest Offices & Warehouses SA		Y	31/12/17	409				
Ascencio SCA			30/09/17	379	0	0	0	GOLD
Care Property Invest NV/SA			31/12/17	361	0	0	GOLD	
Xior Student Housing NV		Y	31/12/17	297	0	0	SILVER	SILVER
Home Invest Belgium SA			31/12/17	284	0	0	0	
Qrf Comm. VA			31/12/17	111	0	0	GOLD	GOLD
Baltic Horizon Fund			31/12/17	81	0	0		
Citycon Oyj		Y	31/12/17	1 626				GOLD
Technopolis Oyj		Y	31/12/17	576		BRONZE	SILVER	SILVER
ORAVA Residential REIT			31/12/17	48	0	0		BRONZE
Unibail-Rodamco-Westfield		Y	31/12/17	18 512				
Gecina SA		Y	31/12/17	10 304				
Klépierre SA		Y	31/12/17	9 986				
Covivio		Y	31/12/17	6 703				
Icade SA		Y	31/12/17	5 831				
Carmila		Y	31/12/17	3 241	0	0	0	GOLD
Société Foncière Lyonnaise			31/12/17	2 747	0	SILVER		
Mercialys SA		Y	31/12/17	1 435				
Terreïs			31/12/17	1 012	0	0		BRONZE
Société de la Tour Eiffel SA			31/12/17	660	0	SILVER	SILVER	GOLD
CeGeReal SA			31/12/17	538	SILVER	GOLD		
ANF Immobilier SA			31/12/17	402	SILVER			SILVER
Frey SA			31/12/17	325	0		SILVER	SILVER
Foncière INEA			31/12/17	237	0	0	0	
Affine SA			31/12/17	173	SILVER	SILVER	SILVER	SILVER
MRM			31/12/17	75	0	0	0	
Foncière Atland SA			31/12/17	67	0	0	0	

Name	Country	Index constituent	Year-end date	Market cap. (€Mn)	2015	2016	2017	2018
Vonovia SE		Y	31/12/17	19 525		GOLD	GOLD	GOLD
Deutsche Wohnen AG		Y	31/12/17	13 442			SILVER	
Aroundtown Property Holdings PLC		Y	31/12/17	5 971	0	0	GOLD	
LEG Immobilien AG		Y	31/12/17	5 772		SILVER		
Grand City Properties SA		Y	31/12/17	3 200				
TAG Immobilien AG		Y	31/12/17	2 469		SILVER		
TLG Immobilien AG		Y	31/12/17	2 275				
alstria Office REIT-AG		Y	31/12/17	2 161				
ADO Properties SA		Y	31/12/17	2 016	0			BRONZE
Deutsche EuroShop AG		Y	31/12/17	1 841			GOLD	GOLD
Dream Global REIT	_	Y	31/12/17	1 520	0	0	SILVER	SILVER
Adler Real Estate AG	-	Y	31/12/17	779			SILVER	
Hamborner REIT AG	-	Y	31/12/17	752	GOLD	GOLD	GOLD	
DIC Asset AG	-	Y	31/12/17	702	BRONZE			SILVER
VIB Vermoegen AG	_		31/12/17	590	0		BRONZE	
Deutsche Konsum REIT-AG			30/09/17	278	0	0	0	SILVER
Demire Deutsche Mittelstand Real Estate AG	-		31/12/17	265	0			
Globalworth Real Estate Investments Limited			31/12/17	1 212	0	0	0	
Summit Germany Ltd	╺╺╂╼		31/12/17	540	0	0	0	
NBG Pangaea REIC			31/12/17	1 226	0	0		
Grivalia Properties REIC			31/12/17	916			GOLD	GOLD
MAS Real Estate Inc	*		30/06/17	1 022	0	0	0	
Green Reit plc		Y	30/06/17	1 045		SILVER	SILVER	GOLD
Hibernia REIT plc		Y	31/03/18	1 000	SILVER			
Irish Residential Properties REIT plc		Y	31/12/17	580			BRONZE	SILVER
Beni Stabili SIIQ S.p.A.		Y	31/12/17	1 533		GOLD	GOLD	
Immobiliare Grande Distribuzione SIIQ S.p.A.		Y	31/12/17	837	BRONZE	SILVER	SILVER	
COIMA RES S.p.A. SIIQ			31/12/17	306	0	0	GOLD	
Aedes SIIQ S.p.A.	-		31/12/17	139	0	0	GOLD	
CPI Property Group			31/12/17	6 452	0	0	0	SILVER
Eurocommercial Properties NV		Y	30/06/17	1 655	SILVER	GOLD	GOLD	
Atrium European Real Estate	_		31/12/17	1 502	SILVER			
Wereldhave NV		Y	31/12/17	1 251				
Vastned Retail NV		Y	31/12/17	705				
NSI NV	_	Y	31/12/17	627				
Entra ASA		Y	31/12/17	2 032			GOLD	
Norwegian Property ASA	╬		31/12/17	569	SILVER	SILVER	SILVER	
Merlin Properties SOCIMI S.A.		Y	31/12/17	5 844	BRONZE			
Inmobiliaria Colonial S.A.	-	Ý	31/12/17	4 072	GOLD			
Hispania Activos Inmobiliarios S.A.	-	Y	31/12/17	1 883			GOLD	
GMP Property SOCIMI, S.A.		·	31/12/17	956	0	0	SILVER	SILVER
Lar España Real Estate SOCIMI S.A.		Y	31/12/17	903	GOLD	GOLD	GOLD	GOLD
URO Property Holdings Socimi, S.A.	_	I	31/12/17	186	0			SILVER
VBARE Iberian Properties SOCIMI, S.A.	-		31/12/17	29	0	0		SILVER
VDANL IDEHAH FLOPELLES SOUIVII, S.A.			/ / / / וכ	29	U	U		JIVER

Name	Country	Index constituent	Year-end date	Market cap. (€Mn)	2015	2016	2017	2018
Castellum AB		Y	31/12/17	3 621	BRONZE	BRONZE	BRONZE	SILVER
Fastighets AB Balder		Y	31/12/17	3 434				
Fabege AB		Y	31/12/17	2 903				
Hufvudstaden AB		Y	31/12/17	2 382				
Wallenstam AB		Y	31/12/17	2 148				
Atrium Ljungberg AB			31/12/17	1 622			SILVER	SILVER
Hemfosa Fastigheter AB		Y	31/12/17	1 551				
Wihlborgs Fastigheter AB		Y	31/12/17	1 443				
Pandox AB		Y	31/12/17	1 345	0			
Kungsleden AB		Y	31/12/17	1 182				
D Carnegie & Co AB		Y	31/12/17	1 003	0			
Klövern AB		Y	31/12/17	844				
Diös Fastigheter AB		Y	31/12/17	736				SILVER
Catena AB		Y	31/12/17	599	0	0	0	
Swiss Prime Site AG		Y	31/12/17	5 611	SILVER	SILVER	SILVER	SILVER
PSP Swiss Property Ltd		Y	31/12/17	3 630				
Allreal Holding AG	_	Y	31/12/17	2 128				
Mobimo Holding AG	-	Y	31/12/17	1 335	GOLD			
HIAG Immobilien Holding AG			31/12/17	864	SILVER	SILVER	SILVER	SILVER
Zueblin Immobilien Holding AG			31/03/18	73	0	0	SILVER	SILVER
Land Securities Group plc		Y	31/03/18	7 924	GOLD	GOLD	GOLD	
British Land Company plc		Y	31/03/18	7 222				
Segro plc		Y	31/12/17	6 846	GOLD		GOLD	
Hammerson plc		Y	31/12/17	4 855				
Derwent London plc		Y	31/12/17	3 941	GOLD		GOLD	
Shaftesbury plc		Y	30/09/17	3 437	SILVER	SILVER	SILVER	
Intu Properties plc		Y	31/12/17	3 210	GOLD	GOLD	GOLD	GOLD
Capital & Counties Properties plc		Y	31/12/17	2 625	SILVER	SILVER	SILVER	SILVER
Tritax Big Box REIT plc		Y	31/12/17	2 243	BRONZE	SILVER		
Unite Group plc		Ý	31/12/17	2 173	BRONZE	SILVER	SILVER	SILVER
Great Portland Estates plc		Y	31/03/18	2 139	SILVER			
Workspace Group plc		Ý	31/03/18	1 847	SILVER	BRONZE	BRONZE	
Assura plc		Y	31/03/18	1 612	SILVER	GOLD	GOLD	GOLD
Big Yellow Group plc		Y	31/03/18	1 536	BRONZE	BRONZE	BRONZE	BRONZE
LondonMetric Property plc		Y	31/03/18	1 409	SILVER	GOLD	GOLD	GOLD
Secure Income REIT			31/03/18	1 388	0	0	SILVER	
Grainger plc		Y	30/09/17	1 374	SILVER	SILVER	SILVER	SILVER
UK Commercial Property Trust Ltd		Y	31/12/17	1 327			GOLD	GOLD
F&C Commercial Property Trust Ltd		Y	31/12/17	1 289				
Safestore Holdings plc		Y	31/12/17	1 172				
		T T						BRONZE
CLS Holdings plc			31/12/17	1 078	0	0	0	
St. Modwen Properties plc			30/11/17	1 008	0	0	0	BRONZE
NewRiver Retail Ltd		Y	31/03/18	992				SILVER
Primary Health Properties plc		Y	31/12/17	826		BRONZE	BRONZE	BRONZE
RDI REIT		Y	31/08/17	690		SILVER	GOLD	GOLD
Sirius Real Estate Limited		Y	31/03/18	656	0	0	0	BRONZE

Name	Country	Index constituent	Year-end date	Market cap. (€Mn)	2015	2016	2017	2018
GCP Student Living plc		Y	30/06/17	611	0	0		
Hansteen Holdings plc		Y	31/12/17	601				
Empiric Student Property plc		Y	31/12/17	567	0		BRONZE	BRONZE
Picton Property Income Ltd		Y	31/03/18	519				GOLD
Urban & Civic plc			30/09/17	508				
Custodian REIT		Y	31/03/18	496	0	0	SILVER	GOLD
Capital & Regional plc		Y	30/12/17	442	0	0	GOLD	GOLD
Helical Bar plc		Y	31/03/18	435	BRONZE	BRONZE	SILVER	SILVER
Regional REIT		Y	31/12/17	422	0	0		SILVER
Standard Life Investments Propety Income Trust Ltd		Y	31/12/17	409				SILVER
Harworth Group plc			31/12/17	402	0	0	0	
Civitas Social Housing plc			31/03/18	399	0	0	0	BRONZE
Medicx Fund Ltd		Y	30/09/17	382		BRONZE	BRONZE	BRONZE
A&J Mucklow Group plc			30/06/17	379	0	0		
Phoenix Spree Deutschland Ltd		Y	31/12/17	363	0	0		
Stenprop Limited			31/03/18	352	0	0		BRONZE
Target Healthcare REIT		Y	30/06/17	350	0			
Schroder Real Estate Investment Trust Ltd		Y	31/03/18	348		GOLD		GOLD
U and I Group Plc			28/02/18	294	0	0	BRONZE	BRONZE
McKay Securities plc			31/03/18	287	0	0		
F&C UK Real Estate Investments Ltd		Y	30/06/17	275				
Ediston Property Investment Company plc			30/09/17	261	0	BRONZE	BRONZE	BRONZE
Impact Healthcare REIT			31/12/17	223	0	0	0	GOLD
Palace Capital plc			31/03/18	171	0	0		SILVER
AEW UK REIT			30/04/17	167	0	0	SILVER	SILVER
Inland Homes plc			30/06/17	147	0	0	0	

Deloitte.

Deloitte has an unparalleled breadth and depth of services which make it a world force in its chosen arears of business – audit, tax, consulting and corporate finance. As a leading business advisory firm, we are renowned for our commitment to innovation quality, client service excellence and for the calibre of our people.

We serve governments and a broad range of public sector departments, major international and leading corporates, mid-market and high growth smaller companies and may private individuals. By harnessing talent and expertise across the firm, we deliver solutions to clients that inspire confidences in what we promise.

Deloitte Real Estate redefines the concept of a full-service real estate business, offering a breadth of capability and an innovative approach unequalled in the market.

Our team combines traditional property services with financial and business advisory expertise to deliver integrated solutions on the most simple assignment to the most complex. We apply a depth of insight drawn from our understanding of all industries and sectors to advise occupiers, lenders, investors and the public sector on every aspect of real estate in an increasingly complex world.

And as is the case with all of Deloitte's services, you can be assured of our relentless focus on continually providing the highest standards of quality and integrity.



Working with and for our members

Real estate plays a critical role in all aspects of our everyday lives. Property companies serve businesses and the society by actively developing, managing, maintaining and improving the built environment; where we all live, work, shop and relax. They also play a crucial part in providing retirement security to millions of people, by offering pension funds stable and highly competitive assets to invest in.

EPRA, the European Public Real Estate Association, is the voice of the publicly traded European real estate sector. With more than 260 members, covering the whole spectrum of the listed real estate industry (companies, investors and their suppliers), EPRA represents over EUR 450 billion of real estate assets* and 94% of the market capitalisation of the FTSE EPRA Nareit Europe Index.

EPRA's mission is to promote, develop and represent the European public real estate sector. We achieve this through the provision of better information to investors and stakeholders, active involvement in the public and political debate, improvement of the general operating environment, promotion of best practices and the cohesion and strengthening of the industry. Find out more about our activities on www.epra.com

* European companies only

Deloitte refers to one or more of Deloitte Touche Tohmatsu Limited, a UK private company limited by guarantee ("DTTL"), its network of member firms, and their related entities. DTTL and each of its member firms are legally separate and independent entities. DTTL (also referred to as "Deloitte Global") does not provide services to clients. Please see www.deloitte.com/aboutto learn more about our global network of member firms. In France, Deloitte SAS is the member firm of Deloitte Touche Tohmatsu Limited and professional services are provided by its subsidiaries and affiliates.



Deloitte

6, place de la Pyramide - 92908 Paris La Défense Cedex

© September 2018 Deloitte SAS - Member of Deloitte Touche Tohmatsu Limited All rights reserved - Studio graphique France